# omania Results

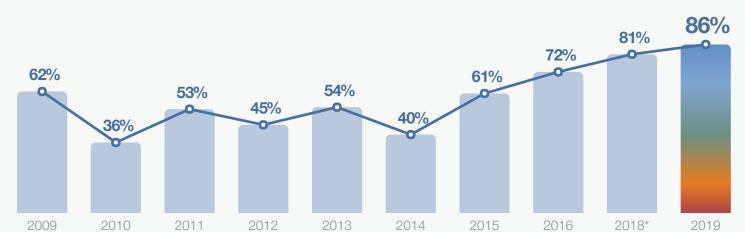


54% of companies globally report talent shortages, the highest in over a decade.

With such an acute talent shortage, employers are challenged with catering to the needs and desires of an increasingly in-demand workforce while others are trying to do the same. To be successful, they need to understand what workers want as part of a holistic talent strategy.

#### **Talent Shortages Over Time**

86% of employers in Romania are having difficulty filling jobs.



2018 Talent Shortage Survey data was collected in Q4 2017

#### The Hardest Skills to Find

Skilled Trades followed by Engineering and Hospitality are the hardest roles to fill.



SKILLED TRADES (electricians, welders, mechanics)



**ENGINEERING** (chemical, electrical, civil, mechanical)



(restaurant and hotel workers)



**FINANCE** (certified accountants, auditors, financial analysts)



**LOGISTICS** (truck, delivery, construction, mass transit)



(sales representatives/ managers/graphic designers)



(laborers)



(production & machine operators)



**TECHNICIANS** (quality controllers, technical staff)



(cybersecurity experts, network administrators, technical support)

2019 Talent Shortage Survey

### **Difficulty Filling Roles** by Company Size

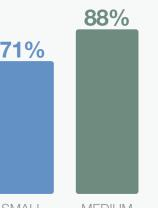
Large companies (250+ employees) have the most difficulty filling roles; followed by **medium** (50-249 employees), **micro** (less than 10 employees) and small (10-49 employees).



2019 Talent Shortage Survey



**SMALL MICRO** 10-49 <10



**MEDIUM** 50-250



LARGE 250+

#### What Workers Want

Get it right the first time. What attracts workers to an organization can also be what engages and makes them stay. When competition for talent and skills is so acute, getting it right up front brings return on investment for the long term. Globally, these are the top five needs and desires that are non-negotiables for all workers.



No spoiler alert necessary: Pay always matters – but how it's delivered matters more Pay is the top attraction and retention factor for all workers under 65 years old, regardless of gender.



Personalized career insight, driven from data and assessment 81% of workers who have been assessed report higher job satisfaction.

Challenging work in the form of education, experience and exposure



People want challenging work, to develop skills and further careers. Challenge ranks among the top

5 priorities for workers of all ages, genders and geographies. Flexibility and control over calendar is a must and contributes to worker wellbeing



Flexibility ranks among the top 3 priorities for workers of all ages, genders and geographies. It's the 2<sup>nd</sup> most important factor. Purpose is a must. Workers want to take pride in what they do and who they work for



Purpose, brand and reputation rank among top 10 attraction factors for all workers.

## Winning in the digital age demands faster, more targeted approaches than ever before.

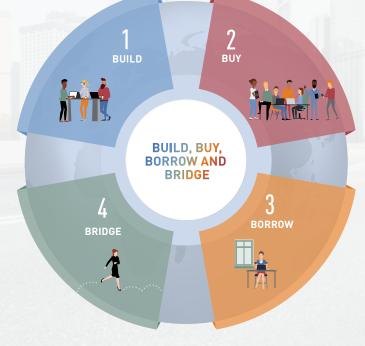
A Holistic Talent Strategy

To meet the needs of today's in-demand talent, an effective talent strategy should comprise a mix of four key elements: Build, Buy, Borrow and Bridge



talent pipeline







timeframe required





talent outside the organization, including part-time, freelance, contract and temporary workers to complement existing skills